


# Cauliflower

#### what's inside

- ▶ What's So Great about Cauliflower?
- ▷ Selecting and Storing Cauliflower

- **▷** Recipe Collection





# What's So Great about Cauliflower?

**Nutrient-Rich** - Cauliflower is an excellent source of vitamin C and a good source of fiber. Cauliflower is also a source of vitamin K, folate, and potassium. Like most vegetables, cauliflower is low in calories, fat, and cholesterol.

**Cancer Preventing -** A cruciferous vegetable, Cauliflower contains natural chemicals that may be helpful in the prevention of some cancers.

**Always Available -** Cauliflower is inexpensive and can be found year round fresh or frozen.

**Many Uses -** Cauliflower can be eaten raw. Prepare as a side dish, or mixed with other foods as part of a main course.

# Why is Vitamin K Important?

Vitamin K is a fat soluble vitamin. Vitamin K is best known for its role in helping blood clot properly after an injury. Vitamin K is helpful in this situation because it is responsible for making clotting factors in the liver. Vitamin K also plays an important role in bone health. Vitamin K is found in cabbage, cauliflower, spinach and other green leafy vegetables, cereals, soybeans, and other vegetables.

# Selecting and Storing Cauliflower

The white edible portion is called "the curd" and the heavy outer leaf covering is called "the jacket leaves." Cauliflower is sold with most of the jacket leaves removed, and may be wrapped in plastic film.

**Look for:** White to creamy-white, compact, solid, and clean curds.



**Avoid:** Wilted or discolored spots. Speckles on the curd are a sign of insect injury, mold growth, or decay, and should be avoided.

**Storage:** Store unwashed cauliflower in a plastic bag. Place the bag in the vegetable crisper of the refrigerator. Cauliflower will keep in the refrigerator for up to 7 days.

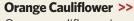
#### Varieties of Cauliflower

There are several varieties of cauliflower. Each variety has benefits. Some varieties can be more expensive than others.



#### << Cauliflower

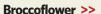
Cauliflower looks like broccoli. Except cauliflower has densely packed white flower buds. Usually, only the head (curd) is eaten. The stalk and thick, green leaves are not eaten.



Orange cauliflower is a new variety similar in taste to white. Orange cauliflower has about 25 times more vitamin A than white cauliflower.

#### << Purple Cauliflower

This variety has purple curds rather than white. When cooked, the color changes from purple to green. It cooks faster than white cauliflower. Purple cauliflower has a milder taste. It can be substituted for white in most recipes.



A cross between broccoli and cauliflower, Broccoflower looks like cauliflower except it has a light, bright green color. It has a sweeter taste than regular cauliflower. Eaten raw or cooked, its taste is similar to broccoli's. Broccoflower can be prepared, cooked, and served in the same way you would for white cauliflower.





# Fitting Cauliflower into MyPyramid

The **GREEN** triangle of MyPyramid is the vegetable section. Vegetables may be raw or cooked; fresh, frozen, or canned. Age, gender, and level of physical activity determine the daily vegetable need. For a 2000 calorie diet, it is recommended having about 2½ cups of vegetables daily.

On MyPyramid, cauliflower is an "other" vegetable. For a 2000 calorie diet, 6½ to 7 cups of "other" vegetables are recommended for women and men per week. That's only 1 cup per day! For more information on vegetable serving sizes visit www.mypyramid.gov.



MyPyramid.gov

#### **Nutrition Facts** 1 cup raw Cauliflower

Serving Size 1 cup 100g (100 g)

Amount Per Serving	Calarias from Est 1
Calories 25	Calories from Fat 1
	% Daily Value*
Total Fat 0g	0%
Saturated Fat 0g	0%
Trans Fat	
Cholesterol 0mg	0%
Sodium 30mg	1%
Total Carbohydrate 5g	2%
Dietary Fiber 3g	10%
Sugars 2g	
Protein2g	

Vitamin A	0% • Vitamin C	77%		
Calcium	2% • Iron	2%		
*Dereant Deily Values are based on a 2 000 calorie dist				

Your daily values may be higher or lower depending on

©www.NutritionData.com

3


## Preparation **Tips**

**Trimming and Washing -** Do not wash cauliflower until it is ready to be used. Trim the cauliflower. Pull off outer leaves. Cut off the stem end close to the head.

**Steaming -** To steam cauliflower. place the vegetable, stem-side down, in a pot containing 2" of boiling water. Cauliflower may turn yellow in some kinds of water. To keep it white, add 2 tablespoons of lemon juice or a teaspoon of vinegar to the water. Cover. After 2 to 3 minutes of steaming, remove the cover for 15 seconds. Removing the cover allows some of the odors to escape. Cooking time for florets is 3 to 5 minutes. For a whole cauliflower, check for tenderness after 12 minutes. Total cooking time for whole cauliflower is about 15 to 20 minutes.

**Sautéing -** Thinly slice cauliflower florets. Use a small amount of oil in a skillet or wok. Or lightly coat the pan with a vegetable oil spray. If you need to add more liquid to prevent sticking, you can use one or two tablespoons of water, broth, or vinegar. Sauté until tender and lightly brown. Cooking time is 3 to 4 minutes.

**Boiling -** Cauliflower can release a strong, somewhat unpleasant smell when cooked. To avoid this, cook cauliflower quickly. Boiling also destroys 50% of the Vitamin C content. Place cauliflower stem side up in a pot of water. Add a little lemon



juice or vinegar to retain whiteness. For florets cooking time is 3 to 6 minutes. For whole cauliflower, cooking time is about 10 to 15 minutes.

**Microwaving -** Put 2 cups of florets in a 9" microwavable dish. Add 1/4 cup of water and cover. Cook 3 minutes on high. Then let stand covered two more minutes to complete cook-

ing. Place a whole cauliflower in a deep microwavable dish with a cover. Add 1/4 cup water to the dish. Cook three minutes on high. Then turn cauliflower over and cook for 2 to 4 minutes. Test for doneness with a fork. The cauliflower should be tender when pierced. Let stand for three more minutes to complete cooking.

### Recipe Collection

#### **Savory Cauliflower**

Makes 6 servings

#### **INGREDIENTS**

1 Tablespoon vegetable oil 1 medium onion

1/4 teaspoon garlic powder

1 large head of cauliflower

2 large tomatoes

1/2 teaspoon black pepper

1 Tablespoon dried parsley

1/4 cup grated Parmesan cheese

#### INSTRUCTIONS

- 1. Chop the cauliflower into 2 inch pieces.
- 2. Peel and chop the onion.
- 3. Chop the tomatoes.
- 4. Put the cauliflower in a pan. Add 1 inch of water.
- 5. Cook over medium heat, and let it boil for 3 minutes.
- 6. In a large pan, heat oil. Add the onion.
- 7. Cook over medium heat for 3 to 5 minutes.

- 8. Test the cauliflower for doneness. If tender, drain the cauliflower.
- 9. Add the garlic and cauliflower to the pan with the onion.
- 10. Cook while stirring for 3 minutes, until lightly browned.
- 11. Add the tomatoes and pepper.
- 12. Cook for 5 more minutes.
- 13. Serve with a sprinkle of parsley and cheese

#### **Cauliflower Casserole**

Makes 12 servings

#### INGREDIENTS

1½ cup rice

3 ½ cups water

1 medium chopped onion

1 can (10 3/4 ounce) condensed cream of mushroom or celery soup 1 ½ cups 1% milk (skim can be used)


Estimated Cost: Per Recipe: \$3.85 Per Serving: \$0.64 2 - 10 ounce packages frozen chopped cauliflower

1/2 pound grated or sliced cheese 3 Tablespoons margarine or butter

#### **INSTRUCTIONS**

- 1. Preheat oven to 350 degrees and grease a 12x9x2 inch baking pan.
- 2. Thaw the cauliflower.
- 3. In a saucepan mix rice, salt, and 3 cups of water. Bring to a boil.
- 4. Cover and simmer for 15 minutes. Remove saucepan from heat. Set aside for additional 15 minutes.
- 5. Sauté onions in margarine or butter until tender.
- 6. Mix soup, milk, 1/2 cup of water, onion, and rice. Spoon mixture into baking pan.
- 7. Drain the vegetables and then spread over the rice mixture.
- 8. Spread the cheese evenly over the top. Bake at 350 degrees for 25-30 minutes until cheese is melted and rice is bubbly.

Estimated cost: Per Recipe: \$3.85 Per Serving: \$0.64



Serving Size (191g) Servings Per Container Amount Per Serving	
Calories 240 Calories from	Fat 100
***	July Value*
Total Fat 12g	18%
Saturated Fat 5g	25%
Cholesterol 20mg	7%
Sodium 360mg	15%
Total Carbohydrate 25g	9%
Dietary Fiber 2g	8%
Sugars 3g	
Protein 9g	
Vitamin A 15% • Vitamin	C 45%
Calcium 20% • Iron 109	6
"Percent Daily Volume are based on a calorier diet. Your daily values may be it tower depending on your catorie needs Calories 2 000	
Total Fat Less Than 55g Bishurshed Fat Less Than 25g Cholesterol Less Than 300mg Sodium Less Than 2,400mg Total Carbohydrale 300g Destay Fiber 25g	25g 300 mg 2 400mg 3/15g 30g

# Grow Your Own Cauliflower

Cauliflower is best started from transplants. Cauliflower is more sensitive to the cold than other plants from the cabbage family. Start cauliflower early enough that it matures before the heat of the summer.

Space plants 18 to 24 inches apart in a row. When the head begins to form (shows 2 to 3 inches of white curd), it is ready to blanch. To blanch, tie the outer leaves together over the center of the plant. This protects the head from sunburn. It keeps the plant

from turning green and developing an off-flavor.
Cauliflower grows 6 to 8 inches in diameter. It is ready to harvest within 7 to 12 days after blanching. The mature heads should be compact, firm and white. Harvest the heads by cutting the main stem. Leave a few green outer leaves attached to protect the head. For more information, contact your local Cooperative Extension Educator in the phone book or at http://www.extension.psu.edu/



#### **ACTIVITY ALLEY**

### Test Your Cauliflower Knowledge!

**Directions:** Take the quiz to find out how much you've learned about cauliflower.

1. Cauliflower, unlike other	cruciferous veg-
etables is sensitive to	weather.

- a. Warm
- b. Rainy c. Cold
- ----
- 2. To avoid cauliflower from turning yellow when cooking, you should add \_\_\_\_\_
- a. Milk
- b. Vinegar or lemon juice
- c. Baking powder
- 3. The white, edible part of cauliflower is called .
- a. Curd
- b. Leaf
- c. Meat

- 4. The heavy outer leaf covering on cauliflower is called .
- a. Jacket leaves
- b. Paper
- c. Floret
- 5. How long will cauliflower stay good if kept in the refrigerator?
- a. 1-2 days
- b. 5-7 days
- c. 10-12 days
- 6. What is a cross between cauliflower and broccoli?
- a. Caulo-Brocci
- b. Caulocoli
- c. Broccoflower

- 7. What should you look for when buying cauliflower?
- a. Spreading of the curd
- b. Heads with bruises or brown spots
- c. Firm crisp heads with white or creamy florets
- 8. Cauliflower is an excellent source of this vitamin.
- a. Vitamin D
- b. Vitamin C
- c. Vitamin E

#### 0-2 correct

Cauliflower is great source of vitamins and minerals and low in calories. Cauliflower is easy to use. It adds great flavor to any dish. If you scored 0-2, try to include cauliflower in a dish this week. Mix with a salad or just eat it raw.

#### 3-5 correct

Good job! Cauliflower is low in fat and a good source of many nutrients like Vitamin C, fiber, and folate. If you scored 3-4, try to include cauliflower in your dish tonight. You can sauté your cauliflower or you could eat as a snack with dip.


#### 6-8 correct

Wonderful! You scored 6-8. Cauliflower is an excellent source of vitamin C and a good source of vitamin K, fiber , folate, and minerals. Try to add cauliflower to your meals more often.

#### **ACTIVITY ALLEY**

### Cauliflower Crossword Puzzle

**Directions:** Answer the clues to test how much you know about cauliflower.



#### Across

- 2. The orange variety of cauliflower has 25 times the amount of this than the white variety.
- 4. Fresh cauliflower will keep in the refrigerator for up to \_\_\_\_\_\_ days.
- 6. This method of cooking causes an odor. It also causes cauliflower to loose most of its vitamin C.
- 7. The white portion of cauliflower that you eat is called

#### Down

- 1. The outer leaves of a cauliflower plant are called
- 3. When the purple variety of cauliflower is cooked, the curds turn this color.
- 5. When planting, know that cauliflower is more sensitive to \_\_\_\_\_\_ than other cruciferous vegetables.

#### Cauliflower Scramble

**Directions:** Unscramble each of the clue words. Take the letters that appear in boxes and unscramble them for the final message.

CALLUREWFIO [	
TAVMINI C	
RESCUUCIFRO	
CUDR	
CEJTAK EVLEAS	
EIFRB	
VAMNIIT K	
_	
	66

#### References

Pennsylvania Nutrition Education Tracks, Pennsylvania State University, Cooperative Extension, State College, Pennsylvania, 2007.

P. Basiotis, A. Carlson, S. Gerrior, W. Juan, and M. Lino, The Healthy Eating Index 1999-2000, CNPP-12, Center for Nutrition Policy and Promotion, USDA, December 2002.

Prior, R. L. Fruits and Vegetables in the Prevention of Cellular Oxidative Damage, American Journal of Clinical Nutrition, 2003; 78, (Supplement) 570S-8S.

Nutrition for Everyone: Eat Your Fruits and Vegetables, Division of Nutrition, Physical Activity and Obesity, National Center for Chronic Disease Prevention and Health Promotion, Center for Disease Control and Prevention: May 2008.

2005 Dietary Guidelines for Americans, Center for Nutrition Policy and Promotion, US Department of Agriculture.

Krebs-Smith, S. M. and others. Fruits and Vegetable Intakes of Children and Adolescents in the United States, Archives of Pediatrics and Adolescent Medicine. Volume 50, Number 1, January 1996.

Krebs-Smith, S.W. and others. Choose a Variety of Fruits and Vegetables Daily: Understanding the Complexities, Journal of Nutrition. 2001; 131; 487S-501.

Gillman, H. Enjoy Your Fruits and Vegetables, British Medical Journal. 1966; 313, 765-766.


Hung, H.C. and others. Fruits and vegetables Intake and Risk of Major Chronic Disease, Journal of National Cancer Institute. 2004; 96: 1577-84.

Krinsky, N.I. Biologic Mechanisms of the Protective Roll of Luctein and Zeaxanthin in the Eyes, Annual Review of Nutrition. 2003; 23: 171-201.

Christen, W. G. and others. Fruit and Vegetable Intake and the Risk of Cataracts in Women, American Journal of Clinical Nutrition. 2005; 81: 1417-22.



Cooperative Extension Service University of the District of Columbia 4200 Connecticut Ave. NW Washington, DC 20008 (202) 274-7115



This material was funded by USDA's Food Stamp Program. The Food Stamp Program provides nutrition assistance to people with low income. It can help buy nutritious foods for better diet. To find out more contact the Income Maintenance Administration @ 202-724-5506 to help identify how to get services. In cooperation with the U.S. Department of Agriculture and District of Columbia Government, Cooperative Extension Service and Agricultural Experiment Station programs and employment opportunities are available to all people regardless of race, color, national origin, gender, religion, age, disability, political beliefs, sexual orientation, marital status or family status. In accordance with Federal law and U.S. Department of Agriculture's policy, this institution is prohibited from discriminating on the basis of race, color, national origin, sex age, religion, political beliefs or disability. To file a complaint of discrimination, write USDA, Director of Civil Rights, Room 326-W, Whitten Building, 1400 Independence Avenue, SW, Washington, D.C. 20250 or call (202) 720-5694(voice and TDD). USDA is an equal opportunity provider and employer.